


Ohio and Jobs for PwDs

Jennifer Laszlo Mizrahi, President www.RespectAbilityUSA.org

Ohio



Gov. John Kasich (R)

- 75.9% of persons without disabilities aged 18 to 64 are employed.³
- 33.5% of PwDs aged 18 to 64 are employed.³
- ✤ 1,555,348 persons in OH have a disability.¹
- 50,300 persons aged 16 to 20 have a disability.¹
- ✤ 812,500 persons aged 21 to 64 have a disability.¹
 - 171,700 PwDs aged 18 to 64 receive benefits.¹
- Voc. Rehab. received 23,406 applicants in OH in 2012.³
- Voc. Rehab. obtained 3,510 jobs for PwDs in OH in 2012.³
- In 2012, OH's total expenditure on SSDI benefits was \$5,029,008,000.3
 - 1. 2012 Disability Status Report: New York, disabilitystatistics.org
 - 2. StateData: The National Report on Employment Services and Outcomes, 2013
 - 3. <u>Annual Disability Statistics Compendium</u>

Ohio Data

		People with Disabilities (%)		People without Disabilities (%)	
		2012	2013	2012	2013
Poverty ¹	US	29.2	28.7	13.6	13.6
	ОН	32.4	31.8	13.1	13.0
Smoking ¹	US	26.0	25.4	16.9	16.2
	ОН	32.5	32.6	20.7	20.6
Obesity ¹	US	39.1	40.1	24.5	25.0
	ОН	42.2	44.3	26.4	26.3
Employment ¹	US	32.7	33.9	73.6	74.2
	ОН	32.8	33.5	75.1	75.9

1. Annual Disability Statistics Compendium. Pg 53, 54, 72, 73, 29

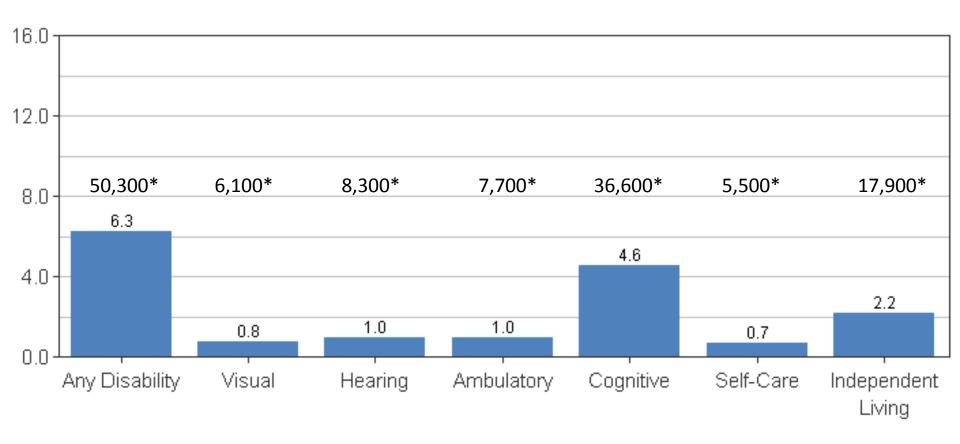
OH Ages 6 To 21 Served Under IDEA

	2011	2012
All Disabilities	235,160	232,552
Specific Learning Disability	98,904	97,196
Speech or Language Impairment	28,413	27,556
Intellectual Disability	24,446	22,641
Emotional Disturbance	16,013	15,601
Multiple Disability	13,284	13,023
Hearing Impairment	2,191	2,117
Orthopedic Impairment	1,602	1,526
Other Health Impairment	31,680	33,349
Visual Impairment	934	897
Autism	16,278	17,210
Deaf Blindness	49	48
Traumatic Brain Injury	1,366	1,388
Developmental Delay	Omitted	0

Source: Annual Disability Statistics Compendium

Prevalence of Disability Among Non-Institutionalized People Ages 16 to 20 in Ohio in 2012

Prevalence Rates: Age 16 to 20 years (%)

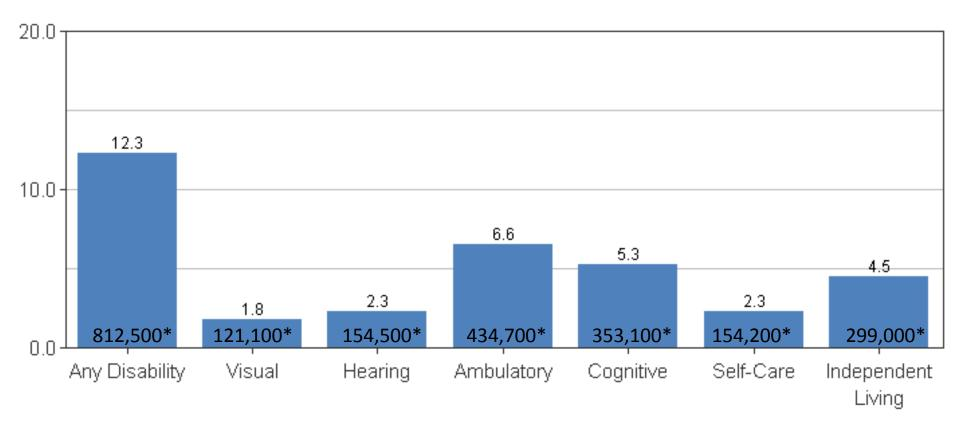


*Total numbers reported

Source: Cornell University

Prevalence of Disability Among Non-Institutionalized People Ages 21 to 64 in Ohio in 2012

Prevalence Rates: Age 21 to 64 years (%)

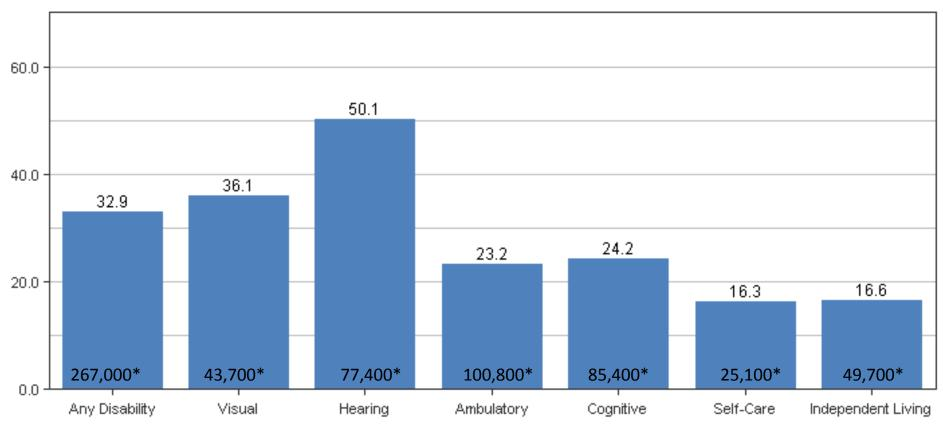


*Total numbers reported

Source: Cornell University

Employment of Non-Institutionalized Working-Age People (Ages 21 to 64) by Disability Status in Ohio in 2012

Employment Rates (%)



^{*}Total numbers reported

Source: Cornell University

Ohio Project SEARCH Sites

- Atrium Medical Center, Middletown
- Aultman Hospital, Canton
- Aultman Orville Hospital, Orville
- Cincinnati Children's Hospital Medical Center, Cincinnati
- Cleveland Clinic, Cleveland
- Clinton Memorial Hospital, Wilmington
- Dublin Methodist Hospital, Dublin
- DSW, Columbus
- Fairfield Medical Center, Lancaster
- Fifth Third Bank Corporate Offices, Cincinnati
- Fifth Third Bank Operations Center, Cincinnati
- Grady Memorial Hospital, Delaware
- Grandview Medical Center, Dayton
- Hamilton County Sheriff's Office, Cincinnati
- Lake County Board of DD/Deepwood, Mentor
- LifeCare Alliance, Columbus
- Lorain County Community College, Elyria
- MedCentral Hospital, Mansfield
- Mercy Hospital Western Hills, Cincinnati

Project SEARCH: <u>www.projectsearch.us</u> Contact Erin Riehle at Erin.Riehle@cchmc.org

- Mercy Regional Medical Center, Lorain
- Miami University, Oxford
- North Central State College/OSU-Mansfield, Mansfield
- Ohio Casualty Insurance, Fairfield
- Otterbein Retirement Community, Lebanon
- Parma Community General Hospital, Parma
- Saint Rita Medical Center, Lima
- Springfield Regional Medical Center/Community Mercy Health Partners, Springfield
- Summa Health Systems, Akron
- The Ohio State Medical Center/Nisonger Center, Columbus
- Union Hospital, Denver
- University of Toledo, Toledo
- Upper Valley Medical Center, Troy
- West Chester Hospital-UC Health, West Chester
- Xavier University, Cincinnati

Which Employers in Your State Must Meet 503 Rules (Hire PwDs)?

Top contractors:

- General Electric Company
- Cardinal Health INC
- Fluor-B&W Portsmouth LLC
- The Procter & Gamble Company
- Battelle Memorial Institute INC

- Complete list \rightarrow <u>fed spending website</u>

http://www.fedspending.org/fpds/fpds.php?stateCode=OH&sortp=r&detail=-1&datype=T&reptype=p&database=fpds&fiscal_year=2012&submit=GO

- Complete federal lists of 2006-2013 → <u>Federal Procurement Data System website</u>

 How to get started: Job Accommodation Network → <u>https://askjan.org/</u> US Business Leadership Network → <u>http://usbln.org/</u>

Jobs in Ohio

Top five <u>industries in OH</u>:

 Trade/transportation/utilities, educational/health services, government, manufacturing, professional/business services

✤2012-2016 Integrated Workforce Plan

http://jfs.ohio.gov/owd/WorkforceProf/Docs/State-Plan-PY2012-2016.pdf (pg.7)

Workforce development board site

https://jfs.ohio.gov/owd/wia/Governance-Home.stm

Resources

- StateData: The National Report on Employment Services and Outcomes, 2013 (data from 2012)
- 2012 Disability Status Report United States, Cornell University, 2012: <u>www.disabilitystatistics.org</u>
- Fedspending: <u>www.fedspending.org</u>
- Project SEARCH: <u>www.projectsearch.us</u>
- Job Accommodation Network: <u>https://askjan.org/</u>
- State Vocational Rehabilitation Agency: <u>http://wdcrobcolp01.ed.gov/Programs/EROD/org_list.cfm?cat</u> <u>egory_cd=SVR</u>
- RespectAbilityUSA: <u>www.respectabilityusa.org</u>

Let Us Know If We Can Help!

We have many resources for policy makers and employers on our website and are ready to help!

RespectAbilityUSA 4340 East-West Hwy, Suite 1100 Bethesda, MD 20814 www.RespectAbilityUSA.org Cell: (202) 365 – 0787 Jennifer Laszlo Mizrahi President JenniferM@RespectAbilityUSA.org