


Indiana and Jobs for PwDs

Jennifer Laszlo Mizrahi, President www.RespectAbilityUSA.org

Indiana



Gov. Mike Pence (R)

- ❖ 76% of persons without disabilities aged 18 to 64 are employed.³
- 33.8% of PwDs aged 18 to 64 are employed.³
- 25,500 persons aged 16 to 20 have a disability.¹
- 418,400 persons aged 21 to 64 have a disability.¹
- 898,434 civilians live in IN with a disability.³
- ❖ The employment gap between PwDs and people without disabilities has increased 0.3% between 2010 and 2011.³
- 233,290 people aged 18-64 received SSDI or SSI benefits in 2012.3
- The total expenditure on SSDI benefits in IN in 2012 was \$3,048,072,000.3
- Voc. Rehab. obtained 4,729 jobs for PwDs (out of 13, 556 total applicants) in IN in 2012.²
 - 1. 2012 Disability Status Report: Indiana, disabiliystatistics.org
 - 2. StateData: The National Report on Employment Services and Outcomes, 2013
 - 3. <u>Annual Disability Statistics Compendium</u>

Indiana Data

		People with Disabilities (%)		People without Disabilities (%)	
		2012	<u>2013</u>	<u>2012</u>	<u>2013</u>
Poverty ¹	US	29.2	28.7	13.6	13.6
	IN	28.8	29.0	13.0	13.3
Smoking ¹	US	26.0	25.4	16.9	16.2
	IN	30.5	30.6	22.1	19.4
Obesity ¹	US	39.1	40.1	24.5	25.0
	IN	42.7	45.2	27.9	28.0
Employment ¹	US	32.7	33.9	73.6	74.2
	IN	33.5	33.8	75.5	76.0

^{1.} Annual Disability Statistics Compendium. Pg 53, 54, 72, 73, 29

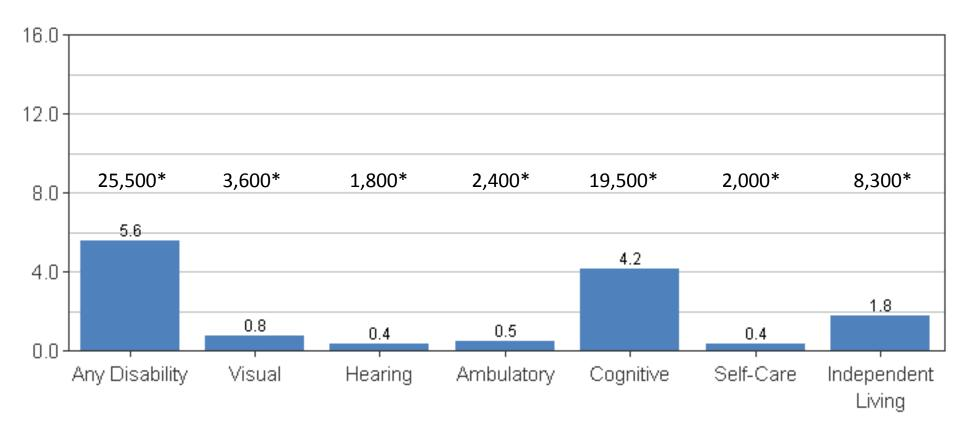
Ages 6 to 21 IEPs by Category in IN

	2011	2012
All Disabilities	145,975	150,339
Specific Learning Disability	52,681	53,992
Speech or Language Impairment	30,935	31,603
Intellectual Disability	16,288	15,474
Emotional Disturbance	13,234	13,470
Multiple Disability	1,962	1,992
Hearing Impairment	2, 075	2,164
Orthopedic Impairment	1,406	1,411
Other Health Impairment	14,517	16,165
Visual Impairment	904	964
Autism	11,486	12,621
Deaf-Blindness	26	27
Traumatic Brain Injury	461	466
Developmental Delay	Omitted	Omitted

Source: Annual Disability Statistics Compendium

Prevalence of Disability Among Non-Institutionalized People Ages 16 to 20 in Indiana in 2012

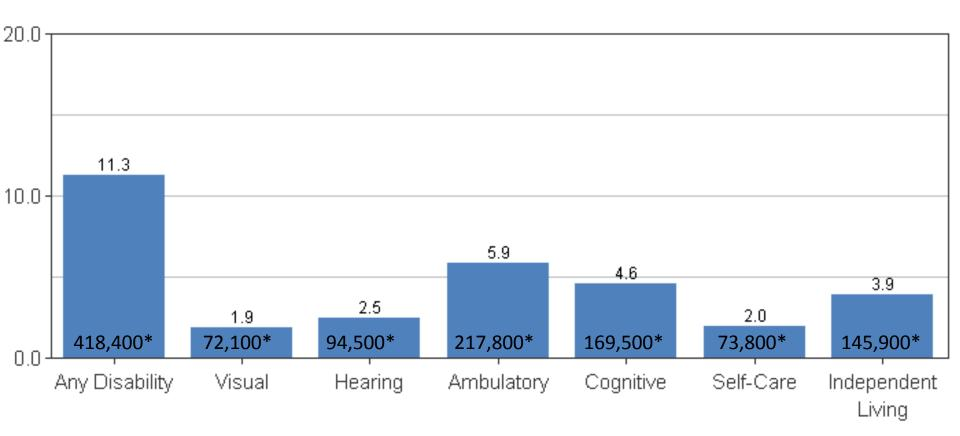
Prevalence Rates: Age 16 to 20 years (%)



*Total numbers reported Source: Cornell University

Prevalence of Disability Among Non-Institutionalized People Ages 21 to 64 in Indiana in 2012

Prevalence Rates: Age 21 to 64 years (%)

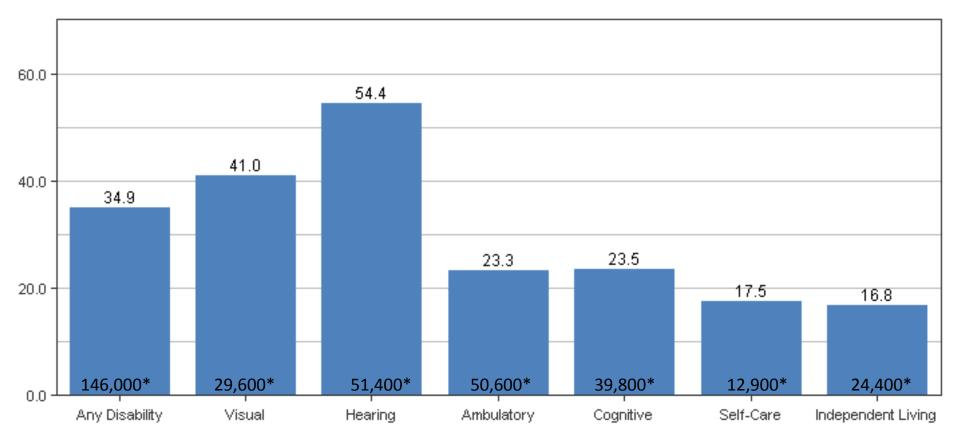


^{*}Total numbers reported

Source: Cornell University

Employment of Non-Institutionalized Working-Age People (Ages 21 to 64) by Disability Status in Indiana in 2012

Employment Rates (%)



*Total numbers reported

Source: Cornell University

Indiana Project SEARCH Sites

- Community Hospital East, Indianapolis
- Community Hospital North, Indianapolis
- Cook, Inc./Ivy Tech Community College, Bloomington
- Deaconess Gateway Hospital, Newburgh
- Gibson General Hospital, Princeton
- Indiana Government Center, Indianapolis
- ❖ Indiana University Health La Porte Hospital, La Porte
- Memorial Hospital South Bend, South Bend
- ❖ St. Vincent Carmel Hospital North, Carmel
- Union Hospital, Terre Haute

Project SEARCH: <u>www.projectsearch.us</u>

Contact Erin Riehle at Erin.Riehle@cchmc.org

Which Employers in Your State Must Meet 503 Rules (Hire PwDs)?

Top contractors:

- Rolls-Royce Group PLC
- Raytheon Company
- MacAndrews & Forbes Holdings Inc.
- Wellpoint Inc.
- Ameriqual Group LLC

For the complete list go to:

http://fedspending.org/fpds/fpds.php?stateCode=IN&sortp=r&detail=-1&datype=T&reptype=p&database=fpds&fiscal_year=2012&submit=GO

How to get started: Job Accommodation Network → https://askjan.org/
US Business Leadership Network → http://usbln.org/

Jobs in Indiana

- Demand occupations:
 - All of the demand occupations in Indiana are in defense industries, auto repair, and manufacturing.
- Click for your workforce development Board
 http://workforceinvestmentworks.com/workforce board info.asp?st=IN
- Click for your workforce development Plan
 http://www.in.gov/dwd/2473.htm

Resources

- StateData: The National Report on Employment Services and Outcomes, 2013 (data from 2012)
- 2012 Disability Status Report United States, Cornell University, 2012: www.disabilitystatistics.org
- Fedspending: www.fedspending.org
- Project SEARCH: www.projectsearch.us
- Job Accommodation Network: https://askjan.org/
- State Vocational Rehabilitation Agency:
 http://wdcrobcolp01.ed.gov/Programs/EROD/org_list.cfm?cat_egory_cd=SVR
- * RespectAbilityUSA: www.respectabilityusa.org

Let Us Know If We Can Help!

We have many resources for policy makers and employers on our website and are ready to help!

RespectAbilityUSA 4340 East-West Hwy, Suite 1100 Bethesda, MD 20814

www.RespectAbilityUSA.org

Cell: (202) 365 – 0787

Jennifer Laszlo Mizrahi

President

JenniferM@RespectAbilityUSA.org